

Identifying Dynamic Structures Using Residual Velocities

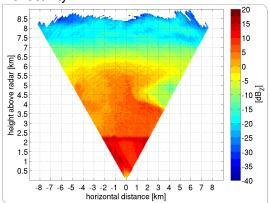
An Application on RHI Cloud Radar Data (Jan Handwerker | May 14th, 2011)

Institut for Meteorology and Climate Research





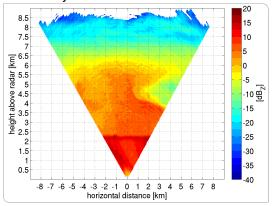
Reflectivity







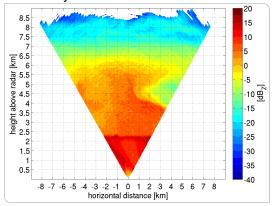
Reflectivity



RHI in wind direction (from PPI) BB at 2.2 km

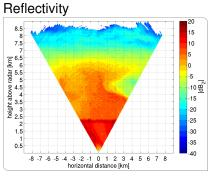


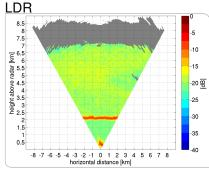
Reflectivity



RHI in wind direction (from PPI) BB at 2.2 km Boring! Isn't it?



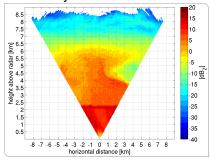


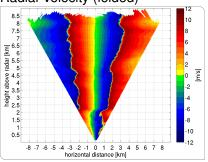


2014-05-08



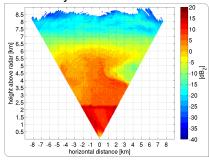




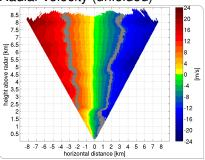






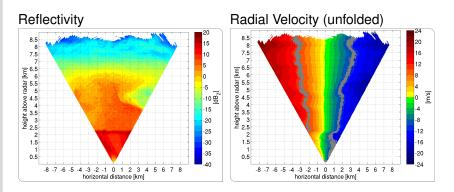


Radial Velocity (unfolded)



2014-05-08





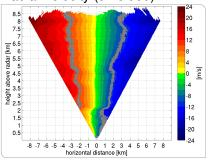
How do we learn something about the dynamics?



2014-05-08



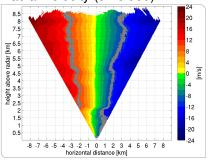
$$v_{\rm rad} = v_{\rm rad,ls} + v_{\rm res}$$





$$v_{\rm rad} = v_{\rm rad.ls} + v_{\rm res}$$

 $v_{\rm rad,ls}$: radial velocity, large scale

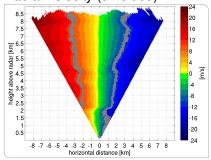




$$v_{\rm rad} = v_{\rm rad.ls} + v_{\rm res}$$

 $v_{\text{rad,ls}}$: radial velocity, large scale

consists of mean horizontal and vertical wind (u, w) and their horizontal gradients $(\partial u/\partial x, \partial w/\partial x)$, projected to line of sight.





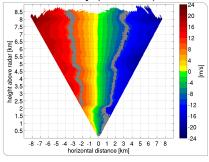


$$v_{\rm rad} = v_{\rm rad,ls} + v_{\rm res}$$

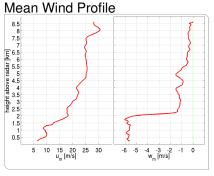
 $v_{\text{rad,ls}}$: radial velocity, large scale

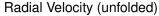
consists of mean horizontal and vertical wind (u, w) and their horizontal gradients $(\partial u/\partial x, \partial w/\partial x)$, projected to line of sight.

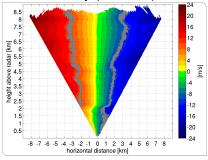
Least Square Fit in each height level leads to estimates for u, w, and $\partial u/\partial x$ in each height level. $\partial w/\partial x$ is neglected.



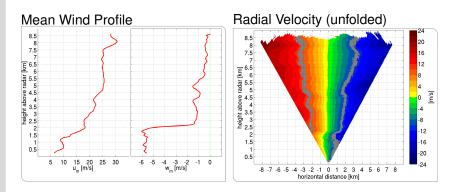






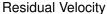


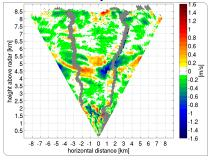





And now substract the mean wind from the radial velocity...








Radial Velocity (unfolded)

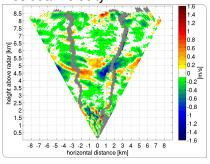


2014-05-08

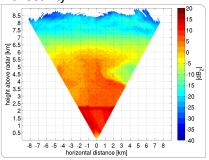
KIT Campus Nord, Sept. 4th, 2009





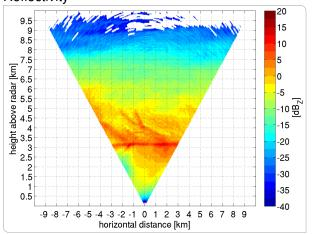


Reflectivity



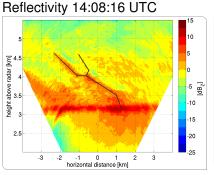


Reflectivity

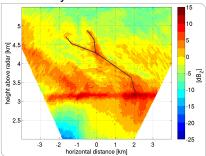






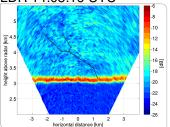


Reflectivity 14:09:16 UTC

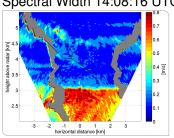




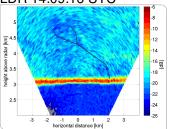




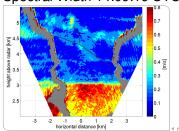
Spectral Width 14:08:16 UTC



LDR 14:09:16 UTC

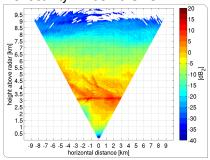


Spectral Width 14:09:16 UTC

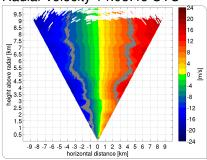






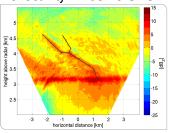


Radial Velocity 14:08:46 UTC

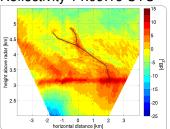




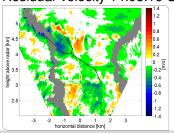
Reflectivity 14:08:16 UTC



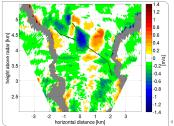
Reflectivity 14:09:16 UTC



Residual Velocity 14:08:16 UTC



Residual Velocity 14:09.16 UTC

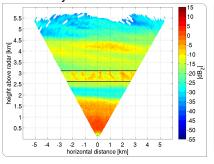




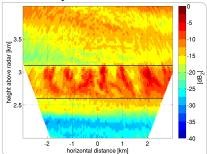
KIT Campus Nord, Jan. 8th, 2010







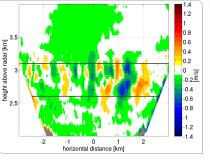
Reflectivity 13:44:31 UTC



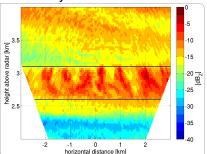
KIT Campus Nord, Jan. 8th, 2010



Residual Velocity 13:44:31 UTC

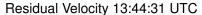


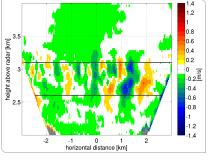
Reflectivity 13:44:31 UTC



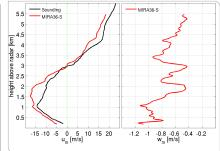
KIT Campus Nord, Jan. 8th, 2010







Wind Profile 13:44:31 UTC



Conclusions



- Residual velocities provide information on the small scale dynamics motion.
- Nevertheless, interpretation is **not** straight forward, because you have to regard (at least)
 - residual velocity,
 - large scale velocity, and
 - sedimentation of particles.



Conclusions



- Residual velocities provide information on the small scale dynamics motion.
- Nevertheless, interpretation is **not** straight forward, because you have to regard (at least)
 - residual velocity,
 - large scale velocity, and
 - sedimentation of particles.

Thank you!

